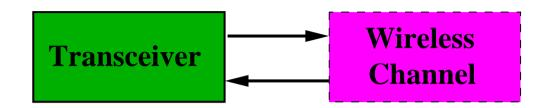
Revision of Lecture One

• System block



• Signal / System:

 $\mathsf{Bandpass} (\mathsf{Passband}) \Leftrightarrow \mathsf{Baseband}$

Baseband complex envelope

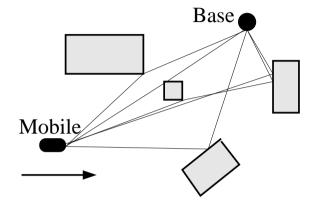
- Linear system: complex (baseband) channel impulse response
- **Channel**: is medium for communication, understanding it is **key** to understand communication technology

This will be our main focus in next three lectures



Mobile Radio Channel Characterisations

- Mobile radio links
 - $MS \rightarrow BS$: uplink, also called forward channel
 - $MS \leftarrow BS$: *downlink*, also called *reverse channel*
- In UHF (900 1800 MHz), channels are inherent stochastic



- Why mobile channels are so hostile
 - **Doppler spread**: *Moving changes frequencies*, and this causes serious problem (Recall spectrum of a communication signal must be carefully specified)
 - Multipath: copies of signal arrive at receiver with different attenuation and delays, cause *dispersive* (ISI) and *fading* (power level fluctuates rapidly) effects
- Power budget: predict expected mean received signal power are crucial in determine cell size, frequency reuse, and other system design issues



Power Budget Factors

- **Propagation pathloss**: Distance effect signal power is attenuated, as it travels in distance
 - One can simply use physical laws to derive theoretical formula for describing propagation pathloss, but more often, empirical models are sought
- Slow (large-scale) fading: Shadow variations that caused by large terrain features, such as small hills and tall buildings, between BS and MS
 - Power variation statistics due to large-scale fading can be well quantified, as the process is "slow"
- **Fast (small-scale) fading**: Multipath signals, having a range of delays, attenuations and frequency (Doppler) shifts, are summed at MS antenna, causing rapidly power level fluctuations
 - Small-scale fading is difficult to model accurately, as factors influencing fast fading characteristics are highly complex
 - When multipath signals cancel out each other because of different phase changes, signal level is in a deep fade
 - Deep fades typically occur every half-wavelength (180° phase), and for a carrier frequency of 1 GHz, wavelength is

$$\lambda = c/f = (3 \times 10^8 \text{ m/s})/(10^9 \text{ Hz}) = 30 \text{ cm}$$



Propagation Pathloss

We will consider one empirical model to illustrate how propagation pathloss can be characterised

• Typical urban Hata model: $L_{Hu} = 69.55 + 26.16 \log_{10} f - 13.82 \log_{10} h_{BS} - a(h_{MS})$

+
$$(44.9 - 6.55 \log_{10} h_{BS}) \log_{10} d$$
 (dB)

where f is frequency (MHz), h_{BS}/h_{MS} are BS/MS antenna heights (m), d is BS-MS distance (km) and $a(h_{MS})$ a correction factor. For small/medium city:

$$a(h_{MS}) = (1.1 \log_{10} f - 0.7)h_{MS} - (1.56 \log_{10} f - 0.8)$$

For large city:

$$a(h_{MS}) = \begin{cases} 8.29 \left(\log_{10}(1.54h_{MS}) \right)^2 - 1.1 & f \le 400 \text{ MHz} \\ 3.2 \left(\log_{10}(11.75h_{MS}) \right)^2 - 4.97 & f \ge 400 \text{ MHz} \end{cases}$$

Typical suburban Hata model: $(L_{Hu}$ without $a(h_{MS})$ factor)

$$L_{Hsub} = L_{Hu} - 2 \left(\log_{10}(f/28) \right)^2 - 5.4 \text{ (dB)}$$

• Typical rural Hata model: $(L_{Hu} \text{ without } a(h_{MS}) \text{ factor})$

$$L_{Hrur} = L_{Hu} - 4.78 \left(\log_{10} f\right)^2 + 18.33 \log_{10} f - 40.94 \text{ (dB)}$$





Slow (Large Scale) Fading

• Shadow variations by large terrain features contribute to power variation about mean of propagation pathloss, and probability distribution of this power variation is **log-normal**, i.e. Gaussian in dB

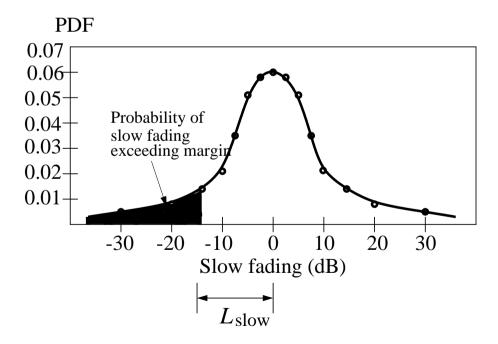
$$PDF_{slow}(x) = \frac{1}{\sqrt{2\pi\sigma}} \exp\left(-\frac{x^2}{2\sigma^2}\right)$$

where power variation x is measured in dB, and σ is standard deviation

- To guard against power loss due to slow fading, a margin $L_{\rm slow}$ must be allocated
 - From the definition of Q-function, 2% probability that loss due to slow fading exceeding margin gives $L_{\rm slow}=2\sigma$:

$$Q(2.0) \approx 0.02 \rightarrow L_{\text{slow}} = 2\sigma$$

– In figure,
$$\sigma=7$$
 and $L_{\rm slow}=14~{\rm dB}$





University

of Southampton

Fast (Small Scale) Fading

- Small scale fading contributes to fast power variations on top of mean of propagation pathloss and large scale fading, and factors influence this fast fading characteristics are highly complex
- In the case there exists a line-of-sight path, PDF of this power variation due to fast fading is Rice distribution

$$PDF_{Rice}(x) = \frac{x}{\sigma^2} \exp\left(-\frac{x^2}{2\sigma^2} - K\right) I_0\left(\frac{x}{\sigma}\sqrt{2K}\right)$$

where K is the ratio of LOS power to total power of all indirect paths, $I_0(\cdot)$ is the modified 0th order Bessel-function of 1st kind, σ is standard deviation, and x is not measured in dB

• In the case of no LOS, K = 0 and this leads to the worst case Rayleigh distribution

$$PDF_{Rayleigh}(x) = \frac{x}{\sigma^2} \exp\left(-\frac{x^2}{2\sigma^2}\right)$$

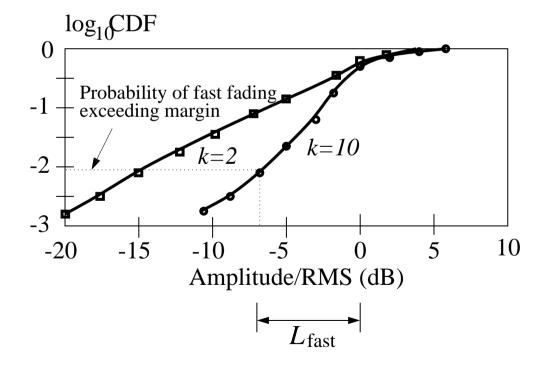


Small Scale Fading (continue)

- There is more general fast fading distribution model, which includes Rice and Rayleigh as special cases, but Rayleigh model is widely used
- To guard against power loss due to this fast fading, a margin $L_{\rm fast}$ must be allocated
 - For convenience, let power x be measured in dB
 - Value of cumulative distribution function is:

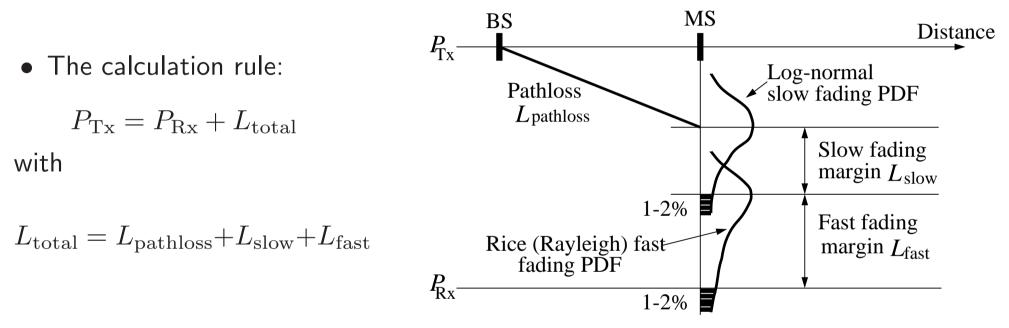
$$\operatorname{Prob}(x \leq -L_{\operatorname{fast}}) = \int_{-L_{\operatorname{fast}}}^{\infty} \operatorname{PDF}(y) dy$$

- In figure, for 1% (0.01) probability of exceeding margin with K = 10, $L_{\text{fast}} = 7 \text{ dB}$



Power Budget Rule

Let P_{Rx} be the required power level at MS receiver, then what the designed level of power P_{Tx} at BS transmitter should be?



- Provisions are made for the worst case pathloss, slow fading overload margin and fast fading overload margin
- Probability of exceeding fading margin is typically set at 1 to 2%



Power Budget Example

Question: Assume that the propagation pathloss can be calculated using the typical urban Hata model L_{Hu} with a small/medium city correction factor $a(h_{MS})$. The mobile antenna height $h_{MS} = 1$ m, the base antenna height $h_{BS} = 100$ m, the carrier frequency is f = 1 GHz, and the cell radius is d = 300 m. Further assume that 2% slow fading overload margin is $L_{\rm slow} = 14$ dB, and 2% fast fading overload margin is $L_{\rm fast} = 7$ dB. The receiver sensitivity is -104 dBm (dBm: dB with respect to a 1 mW reference). Calculate the transmitter power.

Solution:

$$L_{\rm pathloss} = 69.55 + 26.16 \log_{10} 10^3 - 13.82 \log_{10} 10^2 + (44.9 - 6.55 \log_{10} 10^2) \log_{10} 0.3$$

$$-(1.1\log_{10}10^3 - 0.7) \times 1 + (1.56\log_{10}10^3 - 0.8)$$

= 69.55 + 78.48 - 27.64 - 16.63 - 2.6 + 3.88 = 105.04 (dB) $L_{\text{total}} = L_{\text{pathloss}} + L_{\text{slow}} + L_{\text{fast}} = 105.04 + 14 + 7 = 126.04 \text{ (dB)}$ $P_{\text{Tx}} = L_{\text{total}} + P_{\text{Rx}} = 126.04 - 104 = 22.04 \text{ (dBm)} = 0.16 \text{ (W)}$



Summary

- Mobile radio channels are hostile, due to Doppler spread and multipath, and we will see that
 - Doppler spread \longrightarrow causing frequency dispersion
 - Multipath \longrightarrow causing time dispersion
- Power budget design is important for deciding cell size, frequency reuse, other system design parameters
- Design has to take into account propagation loss, slow (large scale) fading and fast (small scale) fading
- Power budget Rule:

$$P_{\mathsf{Tx}} = P_{\mathsf{Rx}} + L_{\mathsf{total}}$$
$$L_{\mathsf{total}} = L_{\mathsf{pathloss}} + L_{\mathsf{slow}} + L_{\mathsf{fast}}$$

